# DECK PLANS | INSIGNIA

## SYMBOL LEGEND

- **♦**|**†** Restrooms
- E Elevator
- ∠ Launderette
- OV Obstructed Views
- Quad with Pullman
- ★ ★ Quad with Sofabed || Connecting Staterooms
  - & Wheelchair Accessible
- ▲ Triple with Pullman
- ★ Triple with Sofabed
- ♦ 3rd guest occupancy available upon request



<b>0</b> S	VS	PH1	PH2	PH3	<b>A</b> 1	A2	<b>A</b> 3
<b>B</b> 1	<b>B2</b>	<b>C1</b>	<b>C2</b>	D	S	F	G

SHIPS' SPECIFICATIONS

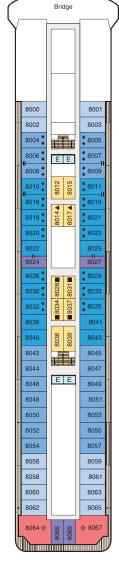
Year Built: Insignia 1998 | Re-Inspiration Dates: Insignia 2018

Gross Tonnage: 30,277 | Length: 593.7 feet | Beam: 83.5 feet | Cruising Speed: 18 knots | Guest Decks: 9 Guest Capacity (Double Occupancy): 656 | Staff Size: 400 | Guest-to-Staff Ratio: 1.64 to 1 Nationality of Officers: European | Country of Registry: Marshall Islands

Coff Putting Greens







### DECK 11

- Golf Putting Greens
- Shuffleboard
- Sun Deck

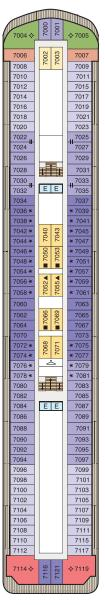
# DECK 10

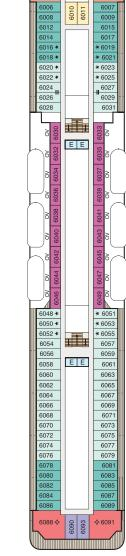
- ToscanaPolo Grill
- Library
- Fitness Track
- Horizons
- Artist Loft, available on World Cruises

### DECK 9

- Terrace Café
- Waves GrillWaves Bar
- Pool Deck
- Oceania@Sea
- Aquamar Spa + Vitality Center
- Aquamar Spa Terrace
- Fitness Center
- Salon

- DECK 8
- Bridge
- Staterooms





6000 6001

♦ 600

6005


6002 💠

6004





• Stateroo



# DECK 5

- Show Lounge
- Boutiques
- Upper Hall Oceania Club Ambassador Desk
- Martinis
- Casino
- Baristas The Grand Bar
- The Grand Dining Room

#### DECK 4

4000

4002

4004

4006

4008

4010

4012

4014

4016 4018

4020 \*

4024 \* 4026 \* 4030 \*

4032

4046

4048

4050

4052 4054

4056

Serv

Example A Reception Hall

EE

Medical Center

028.5

034 é

4038 4038

Reception Desk

E E

4001

4003

4005

4007

4009 4011

4015

4017

H 4019 4021

\* 4023

\* 4025

\* 4027

\* 4029

\* 4031

4033

4037

4039

4041

4043

4045

4047

4049

405

4053

4055

**≁**⊒

Concierg

- Reception Desk
- Reception Hall
- Destination
  Services
- Concierge
- Medical Center
- Staterooms



Staterooms



